

Outdoor Club Assessment -Summer 2024

International Institute for Sport Business & Leadership – University of Guelph

August 23rd, 2024



Respondent Profile

- **168 respondents** selected a role for their involvement at their tennis facility
 - Administrator or executive: 42
 - Club professional, coach, or instructor: 79
 - Both admin/exec & club pro, coach, or instructor: 31
 - Other: 16
- Top 3 provinces of respondents
 - 1. 49% Ontario
 - 2. 15% Quebec
 - 3. 13% British Columbia



Respondent Profile Con't

- Top 3 age groups of respondents
 - 1. 50-59 & 60-69: **24% each**
 - 2. 18-29: **17%**
 - 3. 30-39: **13%**
- 72% identified as a man while 23% identified as a woman
- 95% of respondents do not identify as Indigenous
- 91% of respondents do not report having a disability or impairment





Facility Information

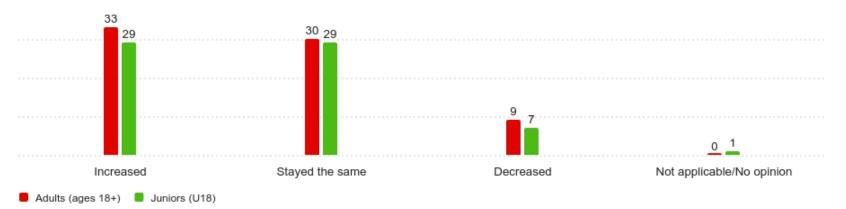
International Institute for Sport Business & Leadership – University of Guelph

August 23rd, 2024

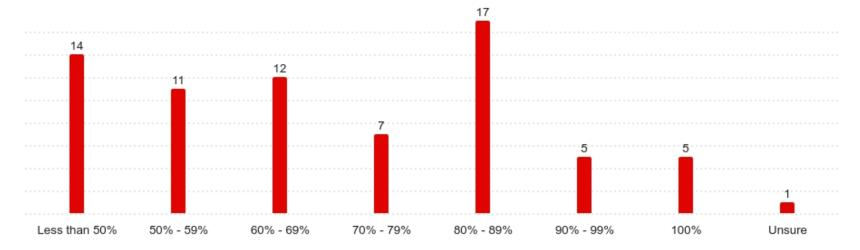




How has the overall membership and the number of unique individuals in your organization changed this season compared to the 2023 outdoor season?

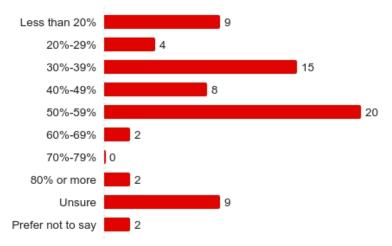




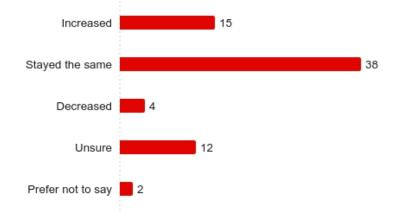


Using your best estimate, what percentage of court usage is currently being utilized by your membership/user base?

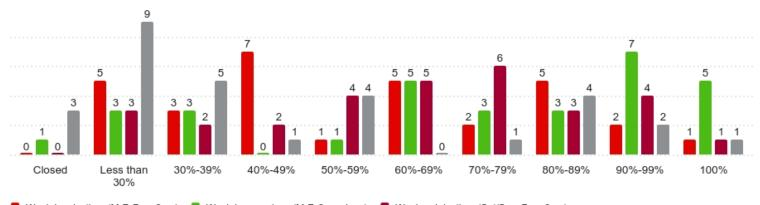
To your best estimate, what percentage of your Junior players identify as girls or women tennis players?



How has the proportion of Junior players who identify as girls or women tennis players changed this season compared to the 2023 season?

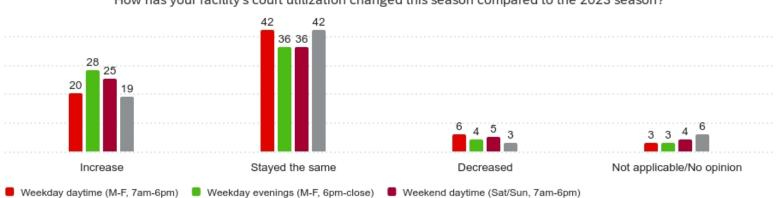






Thinking specifically about the current outdoor season, what is your court utilization during the following time periods?

Weekday daytime (M-F, 7am-6pm)
Weekday evenings (M-F, 6pm-close)
Weekend daytime (Sat/Sun, 7am-6pm)
Weekend evenings (Sat/Sun, 6pm-close)

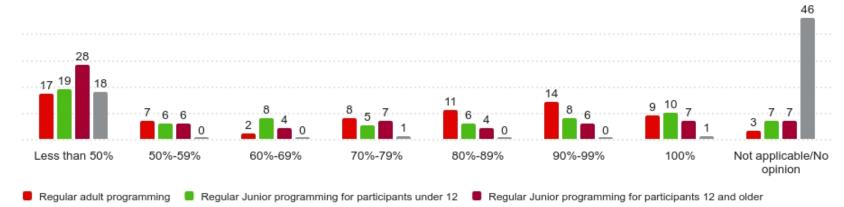


How has your facility's court utilization changed this season compared to the 2023 season?

Weekend evenings (Sat/Sun, 6pm-close)

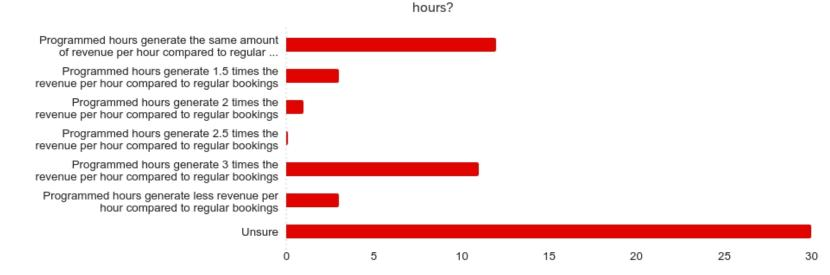






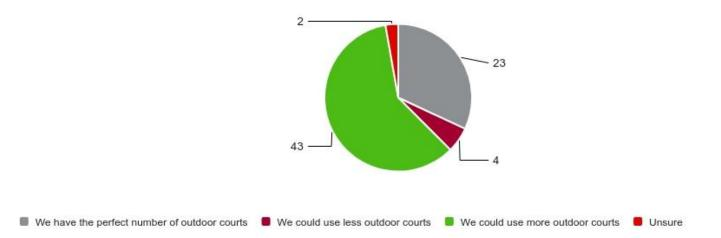
Wheelchair tennis programming

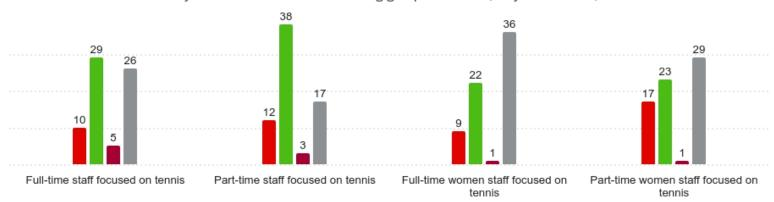
When comparing different revenue streams at your facility, what statement below best describes your net revenue related to court



CANADP

Which of the following statements best describes the number of outdoor courts you have available in relation to the demand for outdoor courts during the 2024 season.





Has the size of your staff in each of the following groups increased, stayed the same, or decreased?

Increased Stayed the same Decreased Not applicable/No opinion



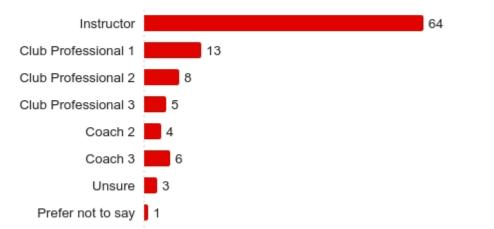


General Coach Profile

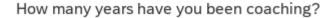
International Institute for Sport Business & Leadership – University of Guelph

August 23rd, 2024



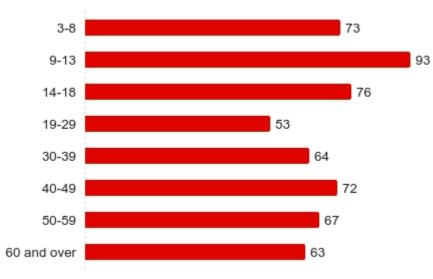


Please select the highest level of coach certification in which you currently hold?

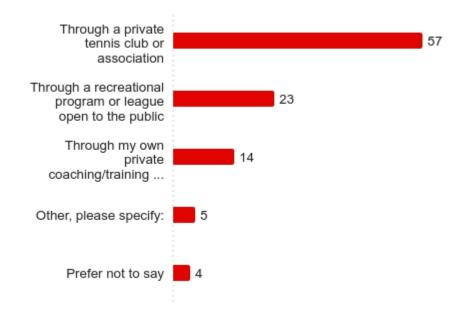




What are the ages of the tennis players you currently coach? Please check all that apply.



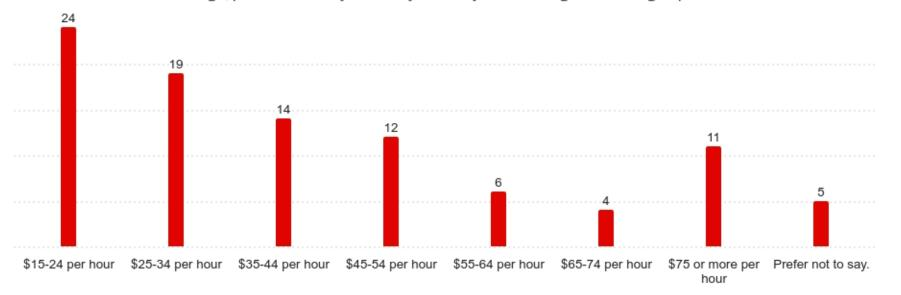
Which method best describes how you deliver your coaching?





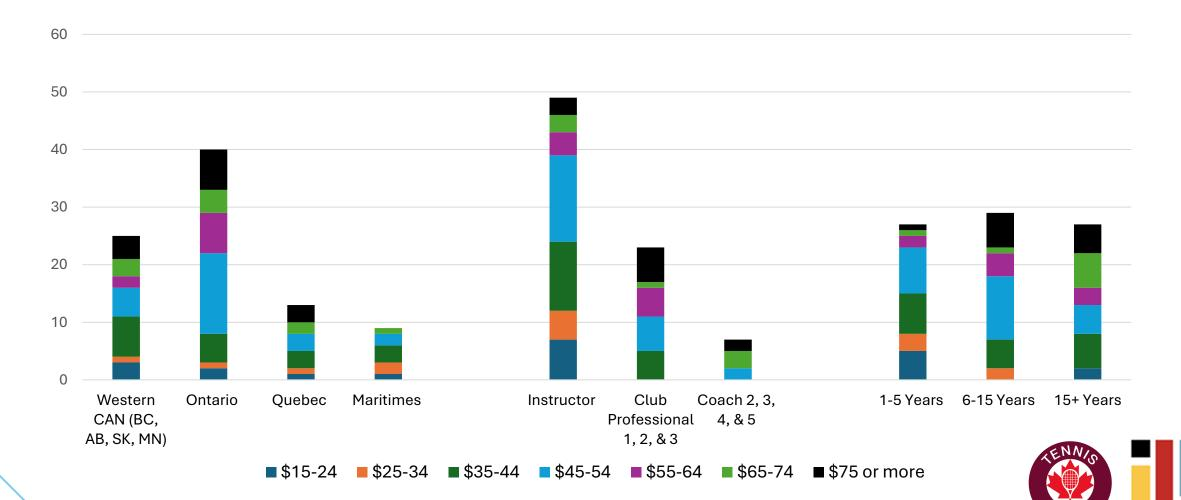


On average, please indicate your hourly rate for your coaching services in group lessons.





Private Lesson Rates by Region, Coaching Certification & Years of Experience



Group Lesson Rates by Region, Coaching Certification & Years of Experience

